OPEN ACCESS



Formation of Moons and Equatorial Ridge around Top-shaped Asteroids after Surface Landslide

Ryuki Hyodo on Meisuke Sugiura on Keisuke Sugiura o

Abstract

Top-shaped asteroids have been observed among near-Earth asteroids. About half of them are reported to have moons (on the order of \sim 1 wt.% of the top-shaped primary) and many of them have an equatorial ridge. A recent study has shown that the enigmatic top-shaped figure of asteroids (e.g., Ryugu, Bennu, and Didymos) could result from an axisymmetric landslide of the primary during a fast spin-up near the breakup rotation period. Such a landslide would inevitably form a particulate disk around an asteroid with a short timescale (\sim 3 hr). However, the long-term full dynamical evolution is not investigated. Here, we perform a continuous simulation (\sim 700 hr) that investigates the sequence of events from the surface landslide that forms a top-shaped asteroid and a particulate disk to disk evolution. We show that the disk quickly spreads and produces moons (within \sim 300 hr). The mass of the formed moon is consistent with what is observed around the top-shaped asteroids. We also demonstrate that an equatorial ridge is naturally formed because a fraction of the disk particles re-accretes selectively onto the equatorial region of the primary. We envision that Ryugu and Bennu could once have an ancient moon that was later lost due to a successive moon's orbital evolution. Alternatively, at a top-shaped asteroid that has a moon, such as Didymos, no significant orbital evolution of the moon has occurred that would result in its loss. Our study would also be qualitatively applicable to any rubble-pile asteroids near the breakup rotation period.

Unified Astronomy Thesaurus concepts: Asteroids (72); Asteroid satellites (2207); Near-Earth objects (1092); Small Solar System bodies (1469)

1. Introduction

More and more growing interest is on near-Earth asteroids (NEAs) together with recent activities of asteroid exploration missions. Top-shaped asteroids may exist ubiquitously among NEAs (Margot et al. 2015; Walsh & Jacobson 2015). These include asteroid 162173 Ryugu (Watanabe et al. 2019), 101955 Bennu (Lauretta et al. 2019), 65803 Didymos (Naidu et al. 2020), 1999 KW4 (Ostro et al. 2006), and 2001 SN263 (Becker et al. 2015). Their diameters are less than several kilometers, and recent in-situ observations by spacecraft showed that they might be rubble-pile bodies (e.g., Watanabe et al. 2019). Because of their small size, the Yarkovsky-O'Keefe-Radzievskii-Paddack (YORP) effect (Rubincam 2000), small impacts (Takeda & Ohtsuki 2009), and/or a close encounter with a planet (Hyodo et al. 2016), for example, could efficiently change their spin states. The acceleration rate of spin-up (or spin-down) depends on each physical process (e.g., roughly instantaneous by an impact and ≥100 Kyr by the YORP effect on a kilometer-sized body).

Interestingly, about half of the reported top-shaped asteroids have moons around them (e.g., 2001 SN263; Becker et al. 2015, 1999 KW4; Ostro et al. 2006, 1994 CC; Brozović et al. 2011, Didymos; Naidu et al. 2020). The masses of the moons are roughly on the order of \sim 1 wt.% of the host top-shaped asteroids. Furthermore, many of the top-shaped asteroids are reported to have an equatorial ridge (Benner et al. 2015).

Original content from this work may be used under the terms of the Creative Commons Attribution 4.0 licence. Any further distribution of this work must maintain attribution to the author(s) and the title of the work, journal citation and DOI.

There are several proposed mechanisms to form a top-shaped asteroid. The top-shaped figure may be formed during reaccretion after catastrophic disruption of a parent body (Michel et al. 2020). Alternatively, a mass movement with reshaping or a landslide of surface materials of a rubble-pile asteroid due to fast spin-up may form the top-shaped figure (Walsh et al. 2008; Harris et al. 2009; Walsh et al. 2012; Hirabayashi et al. 2020; Sugiura et al. 2021).

Recently, Sugiura et al. (2021) used the smoothed particle hydrodynamics (SPH) method to study rotational deformation during spin-up, which has also been used to model the shape deformation due to impacts (Jutzi & Asphaug 2015). In their study, they included effective bulk friction of rubble-pile bodies as a parameter (i.e., effective friction angle $\phi_{\rm fri}$), which could effectively include, for example, the effect of cohesion (see Section 2.2 in Sugiura et al. 2021). They demonstrated that, for $\phi_{\rm fri} \geqslant 70^{\circ}$ with a spin-up timescale of \lesssim a few days (defined as the elapsed time of spin-up from the rotation period of 3.5 hr to 3.0 hr), an axisymmetric set of surface landslides would occur and top-shaped rubble-pile bodies would be correspondingly formed (panels (a)–(b) in Figure 1).

The story of the landslide hypothesis, however, should not have ended here, although Sugiura et al. (2021) did not study the fate of the surface materials of the landslide. In this study, we first show that the surface materials are distributed around the newly formed top-shaped central body, forming a transient particle disk (panel (c) in Figure 1). Here, the disk mass is typically found to be about ~ 10 wt.% of the top-shaped primary body.

In this study, following the numerical approach used in Sugiura et al. (2021), we investigate a full long-term dynamical evolution—from the landslide to the end of the disk evolution—to understand the fate of the surface materials that are

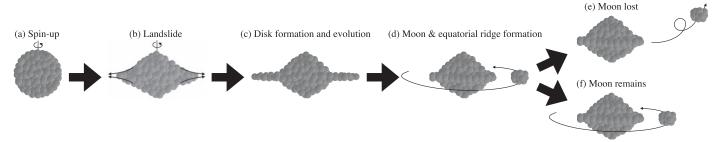


Figure 1. Schematic summary of our paper. Panel (a): a rubble-pile asteroid spins up due to, for example, the YORP effect, small impacts, a close encounter with a planet, or re-accumulation after a catastrophic impact. Panel (b): a surface landslide occurs when a critical spin state is realized and a top-shaped figure is formed (Sugiura et al. 2021). Panel (c): a particulate disk spreads due to inelastic collisions and gravitational interactions among particles. Panel (d): a moon is gravitationally accreted outside the Roche limit of the central top-shaped body, and an axisymmetric equatorial ridge is formed due to the re-accretion of disk particles. Panels (e) and (f): the formed moon is lost or remains, depending on the long-term orbital evolution between the moon and the primary.

distributed around the newly formed top-shaped body (Figure 1). We show that moons and an axisymmetric equatorial ridge are naturally and inevitably formed around the top-shaped primary (panel (d) in Figure 1).

In Section 2, we describe our numerical models. In Section 3, we show our numerical results. Section 4 discusses the long-term orbital evolution between a moon and the central primary due to the binary YORP (BYORP) effect, which may lead to diverse systems of the top-shaped asteroids with and without a companion moon(s) (panel (e) and panel (f) in Figure 1). Finally, Section 5 summarizes this paper.

2. Numerical Method

Our SPH simulations are the same as those in Sugiura et al. (2021), and we refer the readers to their Section 2 for more details. Our simulations solve hydrodynamic equations (the equations of continuity and motion) with self-gravity and yield processes with the aid of a friction model that determines the shear strength of granular material (Jutzi 2015).

In a similar context, a discrete element methods (DEMs) with cohesionless particles were used in Walsh et al. (2008). Shape deformation using this approach could be numerically affected due to the inconsistency between the realistic particle size and that used in their simulations. In the SPH approach, in contrast, a rubble-pile body was constructed by a continuum of granular material, and we explicitly set a specific value of the friction angle of the material. We expect that the SPH method has the advantage of precise control of bulk friction of rubble piles (see also Jutzi & Asphaug 2015). We also note that there is a difference in the process of the moon formation between their study and ours; in Walsh et al. (2008), the moon formation occurred via a step-by-step accumulation of discretely ejected particles, while, in our study, the moon formation occurs because of particle disk evolution.

The rubble-pile body initially had a uniform and spherical body with a radius of $R_{\rm ini}=500$ m, which was then numerically spun up with the angular acceleration of 8.954×10^{-10} rad s⁻². We stopped the acceleration when 1 wt.% of the primary is ejected; this prevents further artificial deformation after the landslide, and the arbitrary choice of 1 wt.% does not affect our results as long as the landslide occurs with a shorter timescale (here ~ 3 hr) than the spin-up timescale (here ~ 30 hr). The density of particles at uncompressed states is $\rho_{\rm ini}=1.19$ g cm⁻³. Particle mass is given as $m=M_{\rm tot}/N_{\rm tot}$, where $M_{\rm tot}\equiv (4/3)\pi\rho_{\rm ini}R_{\rm ini}^3$ and $N_{\rm tot}=25,470$ is the total number of the SPH particles.

In this study, following Sugiura et al. (2021), we specifically focused on a set of parameters (i.e., $\phi_{fri} = 80^{\circ}$; see panels (k)– (o) in their Figure 1), which successfully resulted in the formation of an axisymmetric top-shaped figure as seen at asteroids Ryugu, Bennu, and Didymos. Lowering $\phi_{\rm fri}$, for example, resulted in an elongated lemon-shaped primary via internal deformation (see panels (a)-(e) and (f)-(j) in Figure 1 of Sugiura et al. 2021), which eventually led to distribute particles as disks with a variety of initial disk mass. The dependences on the disk parameters (e.g., initial disk mass) and tidal parameters are studied in detail using an independent numerical approach (1D fluid simulations) in our companion paper (Madeira et al., submitted). Here, we used the direct and continuous approach—from the landslide to the end of the disk evolution—and focused on studying the details regarding the relevant consequences of the top-shape formation.

Below, we show that the surface materials of the primary are distributed in a disk-like structure and such a particulate disk eventually forms moon(s) around the top-shaped primary. We numerically distinguished member particles of the primary as follows. We start from a randomly chosen particle and then iteratively detect any particles within a critical distance in a bottom-up fashion (Hyodo & Genda 2018). This procedure continues until no more new particles are detected. As a critical distance, we used 1.5 times the smoothing length of an SPH particle to be consistent with Sugiura et al. (2021), although this specific choice does not affect our results.

In this study, we continued our simulation up to $t \sim 25 \times 10^5$ s (~ 700 hr). This is much after the landslide had occurred; Sugiura et al. (2021) stopped their simulations at $t \sim 1 \times 10^5$ s (~ 30 hr) when the top-shaped figure was formed. We may need to be careful about the angular momentum (AM) conservation in SPH simulations, particularly for a rotating system (such as disk evolution). In our calculations, after an artificial spin-up of the primary (i.e., artificial AM increase in the system) was stopped, the cumulative AM error was $\sim 2.6\%$ during and after the disk formation until the end of the simulation (i.e., from $t \sim 1.5 \times 10^5$ to $t \sim 25 \times 10^5$ s).

Although our SPH simulations contain some error in the AM conservation, independent numerical simulations of particle disk evolutions of the Earth's Moon formation (e.g., *N*-body simulations; e.g., Kokubo et al. 2000, and 1D semi-analytical fluid simulations; e.g., Salmon & Canup 2012) used similar initial disk conditions (e.g., in terms of disk to primary mass ratio) and their results (e.g., resultant moon to primary mass ratio) were consistent with those obtained here. This is because the gravitational disk evolution can be well characterized by the




Figure 2. Overall disk evolution after the landslide. Gray particles represent member particles of the top-shaped primary. Dark-gray particles represent disk particles and member particles of gravitational clumps (including the formed moon at later epochs). The black circle indicates the Roche limit of the primary ($r_R \sim 2.5R_c$, where $R_c = 500$ m is used).

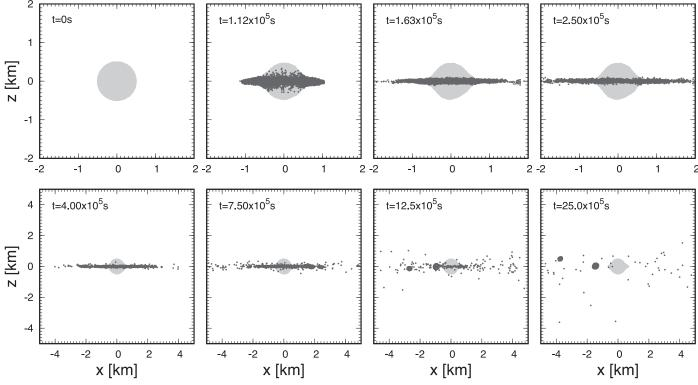
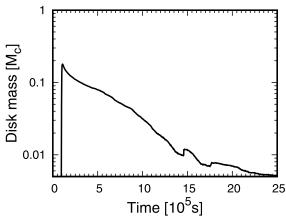


Figure 3. Same as Figure 2, but edge on views.

mass ratio between the disk and the primary (Kokubo et al. 2000; Salmon & Canup 2012). Furthermore, using *N*-body simulations, Hyodo et al. (2015) showed a scaling law for the mass of the largest moon formed via disk spreading as a

function of the initial disk mass (see their Figure 12), and it is generally consistent with that obtained in this study. We note that, although these studies generally assumed particulate disks, a more realistic Moon-forming disk would be vapor-rich and



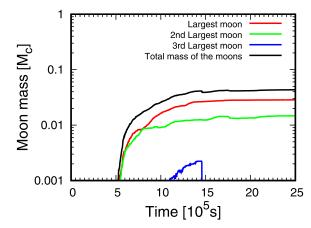


Figure 4. Evolutions of the disk mass (left panel; not including the mass of the largest moons) and the masses of the largest three moons (right panel). At around $t \sim 1 \times 10^5$ s with a time interval of $\Delta t \sim 10^4$ s, the landslide occurs and a particle disk is formed (left panel). The disk spreads and starts to form gravitational clumps with masses larger than $\sim 0.001 M_c$ at $t \sim 5.5 \times 10^5$ s, where M_c is the mass of the central primary. Two large moons are formed by the end of our simulations ($t = 25 \times 10^5$ s; ~ 700 hr).

thus the Earth's Moon formation process would be more complex (e.g., Thompson & Stevenson 1988; Nakajima & Stevenson 2014; Lock et al. 2018).

3. Numerical Results: Moon Formation

Figures 2 and 3 show an overall evolution of a particle disk including the landslide. The landslide (i.e., disk formation) occurs with a very short timescale ($\sim 10^4$ s $\simeq 3$ hr) compared to the disk evolution timescale ($\sim 10^6 \simeq 300$ hr; see Figure 4). Because of the landslide, a top-shaped figure of the primary is formed (see more details in Sugiura et al. 2021 and their Figure 1). The surface materials of the primary are distributed around the primary, forming a particle disk. The initial mass of the disk is $M_{\rm disk} \sim 20$ wt.% of the top-shaped primary (Figure 4). Most of the disk mass is initially within the Roche limit of the primary, defined as $r_R \equiv 2.456 (\rho_{\rm m}/\rho_{\rm c})^{-1/3} R_{\rm c}$, where $\rho_{\rm m}$ and $\rho_{\rm c}$ are densities of the moon and the central body, respectively. $R_{\rm c}$ is the radius of the central body.

The disk mass is large enough to become gravitationally unstable, and spiral arm structures are formed as a result of gravitational instability. This leads to an efficient angular momentum transfer, and the outer disk spreads further radially outward (Takeda & Ida 2001), distributing the disk materials beyond the Roche limit. Because of the angular momentum conservation, the inner part of the disk spreads inward, resulting in re-accretion onto the primary.

The materials scattered beyond the Roche limit start to aggregate via their own gravity, forming gravitational clumps (Figures 2 and 3). With time, accretion among clumps proceeds, forming larger gravitational bodies (see also the right panel of Figure 4 for the mass evolution of the largest objects). After $\sim\!300\,\mathrm{hr}$ since the landslide, large moons around the top-shaped primary asteroid are formed. The total mass of the formed moons is $\sim\!\!4$ wt.% of the primary.

Here, two large moons are formed (Figures 2, 3, and 4). The number of the large moon is the result of the stochastic nature of the accretion processes that can be seen in the 3D simulations, especially when the disk is massive to the central body; the details of the stochastic nature were reported in independent *N*-body simulations (Hyodo et al. 2015). This means that, if one runs another simulation with the same parameters but with slightly different initial positions of particles, the final outcome could be the formation of a single

moon. Thus, the number of large moons is not a decisive parameter that characterizes the general outcome. More importantly, instead, regardless of the number of moons, the total mass of the moons rarely changes, and it characterizes the outcome of specific choices of the disk parameters (e.g., initial disk mass; see Ida et al. 1997; Kokubo et al. 2000).

4. Discussion

4.1. Formation of Equatorial Ridge

Our numerical simulations show another interesting feature as a result of disk evolution around a top-shaped asteroid. Because the disk spreads both inward and outward to conserve the angular momentum, the disk particles initially at the inner region re-accrete onto the top-shaped primary. This has led to the formation of an equatorial ridge.

Other potential physical mechanisms to form an equatorial ridge are discussed in other literature. These are, for example, rotational reshaping and mass movement (e.g., Walsh et al. 2012; Hirabayashi & Scheeres 2015; Hirabayashi et al. 2020), re-accumulation of debris after a catastrophic disruption of a parent body (Michel et al. 2020), or selective accumulation of ejecta of small impacts at rapidly rotating asteroid (Ikeya & Hirata 2021).

Figure 5 shows edge on views of the central rubble-pile body at t = 0 hr (left panel) and at the end of our simulation without disk particles and formed moons ($t \sim 700$ hr; right panel). A significant shape change can be seen from the initial spherical shape to a top-shaped figure with a prominent axisymmetric equatorial ridge. This is a direct consequence of the reaccretion of equatorial disk particles onto the top-shaped primary.

Many of the top-shaped asteroids and relatively spheroidal bodies in the near-Earth region are reported to have an equatorial ridge (Benner et al. 2015). JAXA's Hayabusa2 mission revealed that asteroid Ryugu is a top-shaped asteroid with an equatorial ridge (Watanabe et al. 2019). NASA's OSIRIS-REx mission also reported that asteroid Bennu has an equatorial ridge (Walsh et al. 2019). Another top-shaped asteroid, Didymos, has also an equatorial ridge as well as a moon, Dimorphos (Naidu et al. 2020).

We importantly note that the axis ratio of c/a and the equatorial ridge seen in Figure 5 are smaller and much more

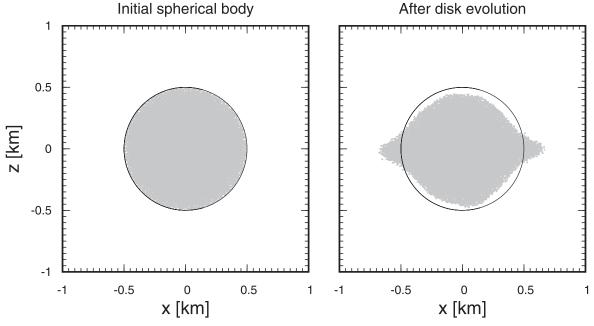


Figure 5. Comparison of asteroid shapes between the initial figure (t = 0 hr; left panel) and after the disk evolution ($t \sim 700$ hr; right panel). The black circle indicates a circle with a radius of 500 m.

prominent than the observations of, for example, Ryugu, Bennu, and Didymos (Lauretta et al. 2019; Watanabe et al. 2019; Naidu et al. 2020). Our SPH simulations would be limited in their ability to precisely demonstrate the detailed accumulation processes of particles in the equatorial ridge; because our SPH simulations assumed and employed, for example, the same size and simple physical properties among all particles. We also emphasize the importance of studying the long-term geological evolution (e.g., including degradation) of the ridge. Continuous micrometeoroid impacts and/or thermal fatigue would also change the ridge shape. Therefore, further studies of the detailed ridge formation process as well as the post-formation geological processes need to be done to fully validate our ridge formation scenario via the landslides followed by the disk evolution. We leave these points to later work.

4.2. On the Diversity of Top-shaped Asteroids

Some top-shaped asteroids, e.g., Didymos, are found to have a companion moon(s), while others do not (e.g., Ryugu and Bennu). In the discussion below, we focus on asteroids that have (1) top-shaped figures and (2) equatorial ridges, as background considerations. We, then, additionally consider the existence and nonexistence of a companion moon around the top-shaped primary.

Our results together with those of Sugiura et al. (2021) indicate that small rubble-pile asteroids may inevitably experience a landslide due to spin-up by the YORP effect or by other physical processes (e.g., re-accumulation, small impact, and/or a close encounter with a planet). Depending on the acceleration rate of spin-up as well as the effective friction angle, $\phi_{\rm fri}$, of constituent particles of an asteroid, the resultant shape of asteroids via a landslide would change (e.g., a lemon-shape or a top-shape; see Figure 1 of Sugiura et al. 2021).

When the top-shaped primary was formed with the fast spinup rate and $\phi_{\rm fri} \gtrsim 70^{\circ}$, Sugiura et al. (2021) numerically demonstrated that about ~ 10 wt.% of the primary is generally ejected. When the initial disk mass is ~ 10 wt.% or larger, the mass of the moon would be linearly scaled with the disk mass (Ida et al. 1997; Kokubo et al. 2000), and thus a change in the resultant disk mass within the same order of magnitude does not significantly change the mass of the moon (would be on the order of ~ 1 wt.% of the primary as observed for the top-shaped binary asteroids). In contrast, when the effective friction angle is smaller than the above value, the shape deformation became more gradual, and a lemon-shaped primary was formed. In this case, the ejected mass tends to be smaller (e.g., ~ 3 wt.% and \sim 5 wt.% for $\phi_{\rm fri} = 40^{\circ}$ and $\phi_{\rm fri} = 60^{\circ}$, respectively), although more detailed studies on throughout parameters may be needed (see Figure 1 Sugiura et al. 2021). In these cases of smaller initial disk masses, the mass of the resultant moon depends more strongly on the disk mass and much smaller moons can be produced from the disk (Hyodo et al. 2015).

Importantly, as a natural consequence of a landslide, a particle disk is formed around the primary. Once a particle disk exists, the disk inevitably spreads and forms moon(s) as long as the disk is massive enough. The final mass and orbital configurations of the moon systems formed through the disk spreading depend on the initial disk mass and tidal parameters. Such dependencies are studied using 1D fluid simulations in our companion paper in the context of the Didymos–Dimorphos system formation (Madeira et al. 2022). In short, the direct consequence of the landslide would be the system of a moon(s) around a central asteroid—regardless of the top-shaped or the lemon-shaped central primary—with an equatorial ridge on the primary.

Then, the question now is can we remove the formed moon if the top-shaped figures of Ryugu and/or Benuu are formed via landslides? This is because these top-shaped asteroids today do not have a moon around them. Ejection via tidal evolution would not be promising because its efficiency significantly decreases as the distance between the primary and the moon becomes larger.

A potential dominant dynamical mechanism on the binary system may be the BYORP effect (e.g., Ćuk & Burns 2005; Ćuk & Nesvorný 2010; McMahon & Scheeres 2010; Jacobson & Scheeres 2011). Although the timescale of orbital separation to eject a companion moon via the BYORP effect can be as small as $\sim 10^5$ yr (see Section 4.3 in Sugiura et al. 2021 and Ćuk & Burns 2005), its timescale and direction of the orbital separation (shrinking or expanding) strongly depend on the details of the surface properties of the asteroids and moons (Ćuk & Burns 2005; McMahon & Scheeres 2010).

We envision that such a complex dependence on the shapes and surface properties can potentially lead to a diversity of the top-shaped asteroids with and without a companion moon. The moons can be ejected by the BYORP effect in some cases, while the dynamical evolution of the orbital separation may not be efficient in other cases, remaining the system as binary asteroids (Figure 1).

5. Summary

In this study, using the SPH simulations, we studied a continuous dynamical sequence of events from the surface landslide that forms a top-shaped asteroid and a particulate disk to disk evolution (Figure 1). We numerically demonstrated that the particle disk formed by a surface landslide would quickly spread and produce moons just outside the Roche limit of the top-shaped primary (within $\sim \! 300$ hr). The mass of the moon is consistent with what is observed around the top-shaped asteroids (on the order of $\sim \! 1$ wt.% of the primary). We also demonstrated that an equatorial ridge would be naturally formed because a fraction of the disk particles re-accrete selectively on the equatorial region of the primary.

Tidal interaction as well as the BYORP effect between moons and the primary would change the orbital separation between them. The timescale and direction of the orbital separation (shrinking or expanding) strongly depend on the details of the surface properties of the moons and the primary. This indicates that a long-term orbital evolution could produce diverse moon systems around the top-shaped asteroids.

We envision that top-shaped Ryugu and Bennu could once have an ancient moon that was later lost as a result of a successive moon's orbital evolution. Alternatively, other topshaped asteroids today, such as Didymos, have a companion moon. In these cases, no significant orbital evolution of the moon may have occurred that would result in its loss.

Our study focused on the top-shaped asteroids. However, our results of the consequences of a surface landslide—the moon formation and the equatorial ridge formation—can be qualitatively (but not always quantitatively) applied to any small rubble-pile asteroids near the breakup rotation period. Indeed, Sugiura et al. (2021) showed that changing the effective friction angle and/or the spin-up rate results in different patterns of the deformation mode with a variety of disk formation (see their Figure 1). Once a particle disk is formed, the moon and the equatorial ridge would be naturally and inevitably formed. The long-term evolution, then, would lead to a diverse asteroid system (see also Ćuk 2007; Jacobson & Scheeres 2011; Ćuk et al. 2021).

Further development of the theoretical and modeling research, especially on the BYORP effect, together with a better understanding of the surface and particle properties of individual asteroids would be needed to further constrain and validate the results presented in this study. Further studies on the accumulation and post-formation geological processes of the equatorial ridge are also demanded. Analysis of the return samples by JAXA's Hayabusa2 and NASA's OSIRIS-REx as well as data that would be obtained by NASA's DART and ESA's HERA missions would help us to better understand the nature and evolution of the top-shaped asteroids.

R.H. acknowledges the financial support of MEXT/JSPS KAKENHI (grant No. JP22K14091). R.H. also acknowledges JAXA's International Top Young program. K.S. acknowledges the financial support of JSPS, Japan KAKENHI grant (JP20K14536, JP20J01165). Numerical simulations in this work were carried out on the Cray XC50 supercomputer at the Center for Computational Astrophysics, National Astronomical Observatory of Japan.

ORCID iDs

Ryuki Hyodo https://orcid.org/0000-0003-4590-0988 Keisuke Sugiura https://orcid.org/0000-0002-3839-1815

References

```
Becker, T. M., Howell, E. S., Nolan, M. C., et al. 2015, Icar, 248, 499
Benner, L. A. M., Busch, M. W., Giorgini, J. D., Taylor, P. A., & Margot, J. L.
   2015, Asteroids IV (Tucson, AZ: Univ. Arizona Press), 165
Brozović, M., Benner, L. A. M., Taylor, P. A., et al. 2011, Icar, 216, 241
Ćuk, M. 2007, ApJL, 659, L57
Ćuk, M., & Burns, J. A. 2005, Icar, 176, 418
Ćuk, M., Jacobson, S. A., & Walsh, K. J. 2021, PSJ, 2, 231
Ćuk, M., & Nesvorný, D. 2010, Icar, 207, 732
Harris, A. W., Fahnestock, E. G., & Pravec, P. 2009, Icar, 199, 310
Hirabayashi, M., Nakano, R., Tatsumi, E., et al. 2020, Icar, 352, 113946
Hirabayashi, M., & Scheeres, D. J. 2015, ApJL, 798, L8
Hyodo, R., Charnoz, S., Genda, H., & Ohtsuki, K. 2016, ApJL, 828, L8
Hyodo, R., & Genda, H. 2018, ApJL, 856, L36
Hyodo, R., Ohtsuki, K., & Takeda, T. 2015, ApJ, 799, 40
Ida, S., Canup, R. M., & Stewart, G. R. 1997, Natur, 389, 353
Ikeya, R., & Hirata, N. 2021, Icar, 367, 114590
Jacobson, S. A., & Scheeres, D. J. 2011, ApJL, 736, L19
Jutzi, M. 2015, P&SS, 107, 3
Jutzi, M., & Asphaug, E. 2015, Sci, 348, 1355
Kokubo, E., Ida, S., & Makino, J. 2000, Icar, 148, 419
Lauretta, D. S., Dellagiustina, D. N., Bennett, C. A., et al. 2019, Natur, 568, 55
Lock, S. J., Stewart, S. T., Petaev, M. I., et al. 2018, JGRE, 123, 910
Madeira, G., Charnoz, S., & Hyodo, R. 2022, Icar, submitted
Margot, J. L., Pravec, P., Taylor, P., Carry, B., & Jacobson, S. 2015, Asteroids
   IV (Tucson, AZ: Univ. Arizona Press), 355
McMahon, J., & Scheeres, D. 2010, CeMDA, 106, 261
Michel, P., Ballouz, R. L., Barnouin, O. S., et al. 2020, NatCo, 11, 2655
Naidu, S. P., Benner, L. A. M., Brozovic, M., et al. 2020, Icar, 348, 113777
Nakajima, M., & Stevenson, D. J. 2014, Icar, 233, 259
Ostro, S. J., Margot, J.-L., Benner, L. A. M., et al. 2006, Sci, 314, 1276
Rubincam, D. P. 2000, Icar, 148, 2
Salmon, J., & Canup, R. M. 2012, ApJ, 760, 83
Sugiura, K., Kobayashi, H., Watanabe, S.-i., et al. 2021, Icar, 365, 114505
Takeda, T., & Ida, S. 2001, ApJ, 560, 514
Takeda, T., & Ohtsuki, K. 2009, Icar, 202, 514
Thompson, C., & Stevenson, D. J. 1988, ApJ, 333, 452
Walsh, K. J., & Jacobson, S. A. 2015, Asteroids IV (Tucson, AZ: Univ.
   Arizona Press), 375
Walsh, K. J., Jawin, E. R., Ballouz, R. L., et al. 2019, NatGe, 12, 242
Walsh, K. J., Richardson, D. C., & Michel, P. 2008, Natur, 454, 188 Walsh, K. J., Richardson, D. C., & Michel, P. 2012, Icar, 220, 514
Watanabe, S., Hirabayashi, M., Hirata, N., et al. 2019, Sci, 364, 268
```